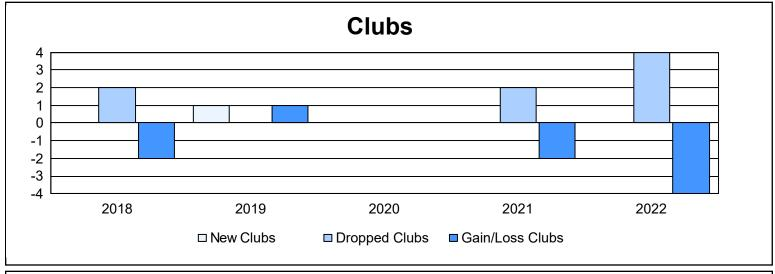
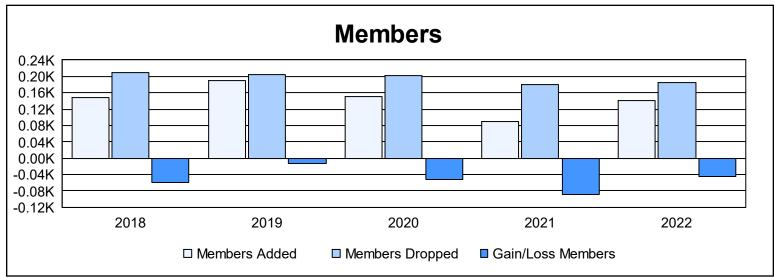
District 112 D

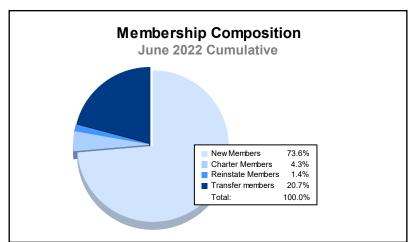
As of June 2022 Cumulative

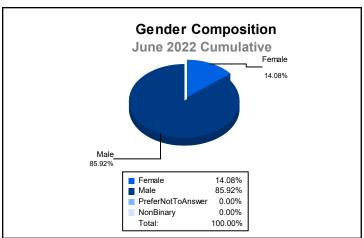
Year	New Clubs	Dropped Clubs	Gain/ Loss Clubs	New Members	Charter Members	Reinstate Members	Transfer Members	Total Member Added	Total Members Dropped	Gain/ Loss Members
2017-2018	0	2	-2	133	4	2	10	149	209	-60
2018-2019	1	0	1	145	26	8	11	190	204	-14
2019-2020	0	0	0	113	3	4	31	151	203	-52
2020-2021	0	2	-2	61	5	3	21	90	179	-89
2021-2022	0	4	-4	103	6	2	29	140	185	-45
Average	0	2	-1	111	9	4	20	144	196	-52





MBR0065 Page 1 of 2 10/11/2022 7:46:26AM





MBR0065 Page 2 of 2 10/11/2022 7:46:26AM